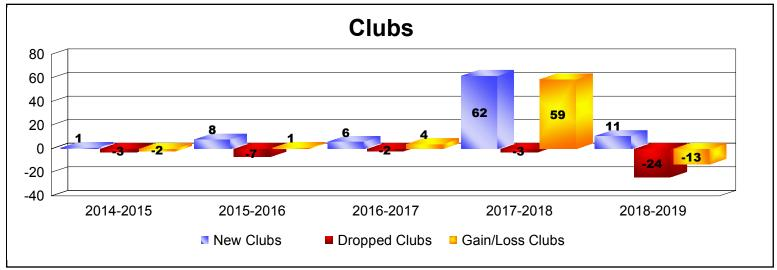
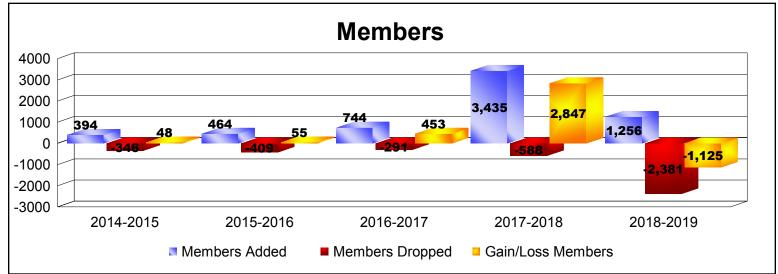
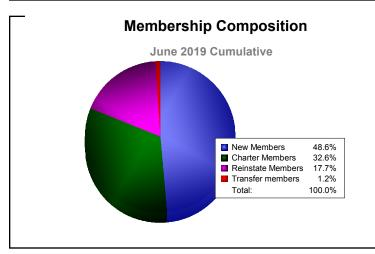
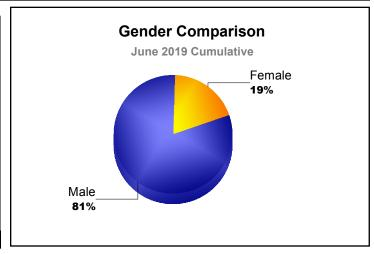
District 305 N1 As of June 2019 Cumulative

| Year | New Clubs | Dropped Clubs | Gain/ Loss Clubs | New Members | Charter Members | Reinstate Members | Transfer Members | Total Member Added | Total Members Dropped | Gain/ Loss Members |
|-----------|--------------|------------------|------------------------|----------------|--------------------|----------------------|---------------------|--------------------------|-----------------------------|--------------------------|
| 2014-2015 | 1 | -3 | -2 | 300 | 33 | 47 | 14 | 394 | -346 | 48 |
| 2015-2016 | 8 | -7 | 1 | 252 | 185 | 15 | 12 | 464 | -409 | 55 |
| 2016-2017 | 6 | -2 | 4 | 556 | 148 | 18 | 22 | 744 | -291 | 453 |
| 2017-2018 | 62 | -3 | 59 | 1776 | 1594 | 52 | 13 | 3435 | -588 | 2847 |
| 2018-2019 | 11 | -24 | -13 | 610 | 409 | 222 | 15 | 1256 | -2381 | -1125 |
| Average | 18 | -8 | 10 | 699 | 474 | 71 | 15 | 1259 | -803 | 456 |









MBR0065 Page 1 of 1 10/3/2019 3:08:44PM